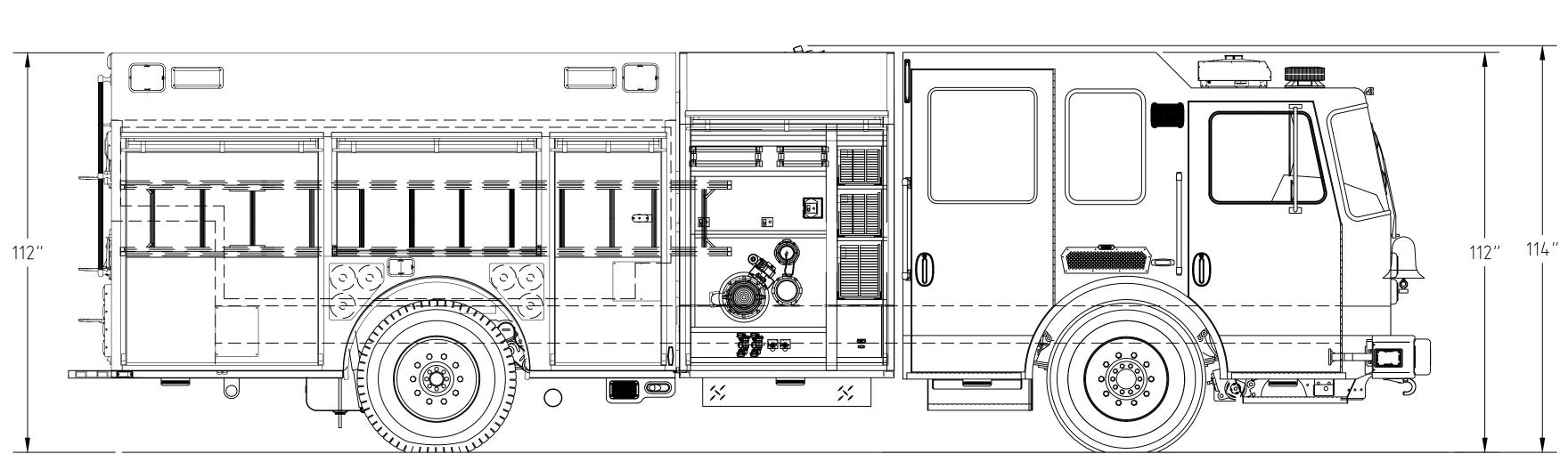
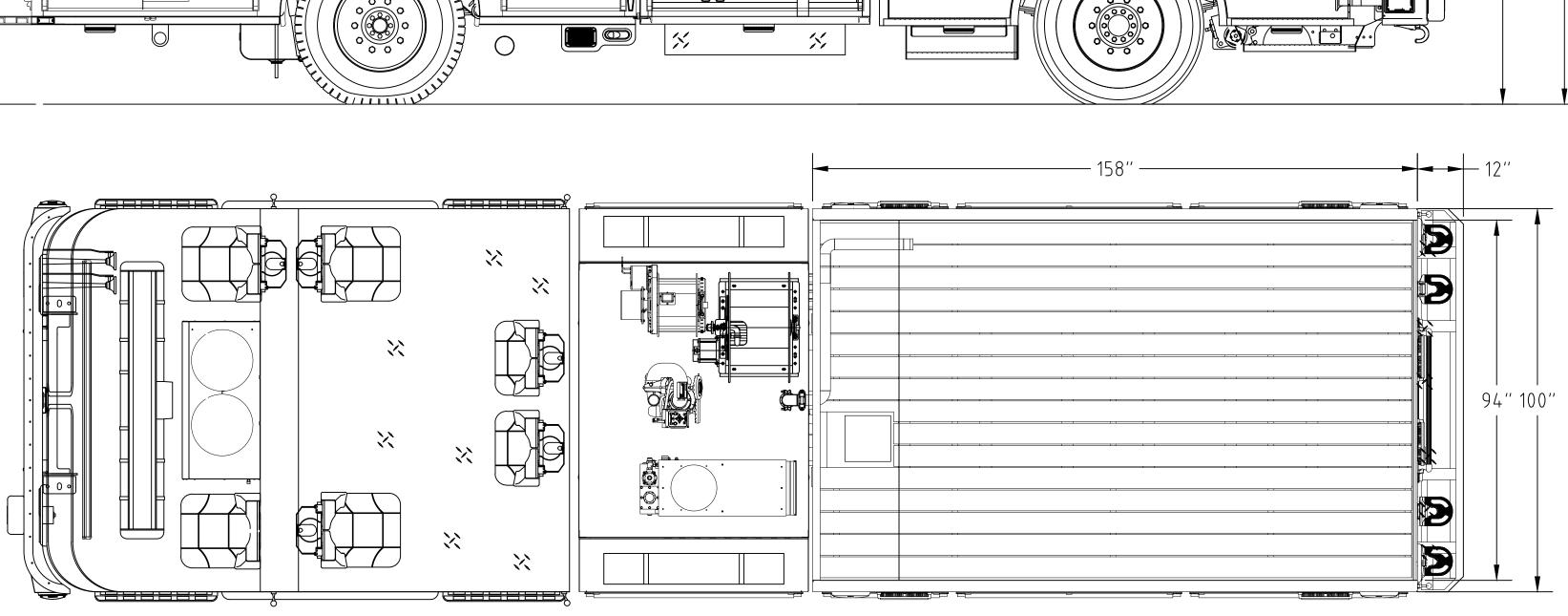
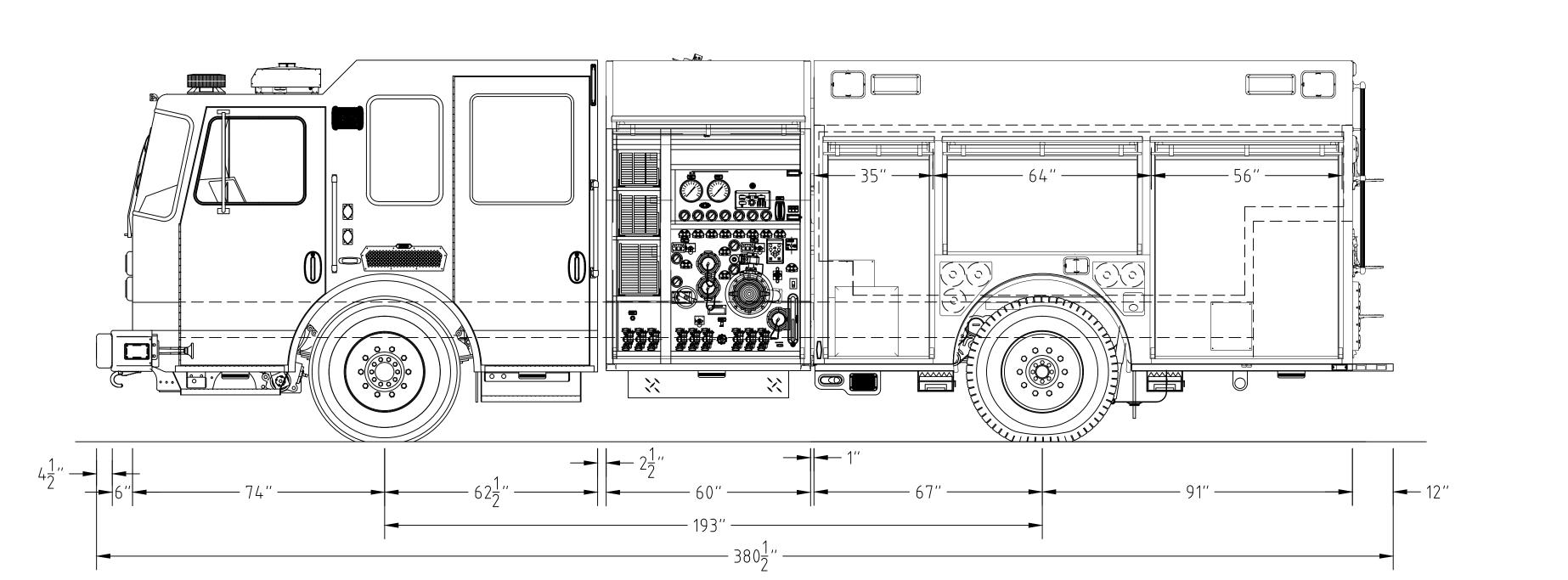


CAB: 100"W KME PREDATOR MFD 10" RR ALUMINUM ENGINE & TRANS: CUMMINS L9 450 HP/ALLISON 3000 EVS AXLES: 20,000# FRONT/27,000# REAR PUMP: WATEROUS CSU-C20 1,750 GPM SINGLE STAGE WATER TANK: 1,000 GALLONS POLY BODY TYPE: 158" PUMPER 3/16" ALUMINUM GENERATOR: HARRISON 6MCR PTO/HYD

THIS DRAWING IS A GENERAL CONFIGURATION AND MAY NOT NECESSARILY REFLECT ALL CONTRACTUAL REQUIREMENTS. CONTRACT SPECIFICATIONS SHALL PREVAIL OVER DRAWING.







					DIMENSIONS ARE APPROXIMATE & MAY VARY DUE TO BUILD ADJUSTMENTS			
CUSTOMER APPROVAL:					SCALE	DWG SIZE	DRAWN BY Z.ZSCHUNKE	DA
					NONE	В	APPROVED BY MATT HIGGINS	3-6-
NAME:					KME CUSTOM PUMPER			
TITLE:	В	08/01/2018	Body Design Update	СК				
	A		Pre-Con Update	СК	DUBLIN, PA			
DATE:		DATE	REVISION DESCRIPTION	APP'D	CCO #1070C			
	SALES ENGINEER : Chris Kuzio				GSO #10796			

GSO #10796

DATE

3-6-17

KME KME ONE INDUSTRIAL COMPLEX - NESQUEHONING, PA 18240